# KBC Equity Fund We Like Responsible Investing (EUR)

Classic Shares - Capitalisation

Sub-fund of Belgian UCI

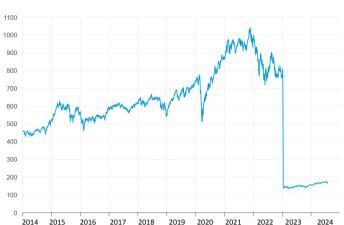
Managed by the Belgian management company KBC Asset Management NV

Monthly fund fact sheet | 31 July 2024 | This is a marketing communication.



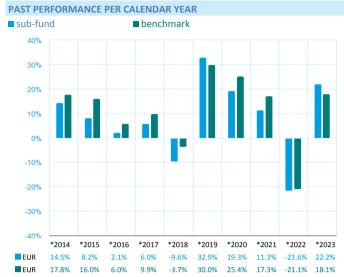


## **MOVEMENTS IN THE NET ASSET VALUE**



Change in the product terms and conditions on 12 January 2023 share split: 6 new shares for 1 old share

Past movements in asset value are not a reliable indicator for the future. (Source: KBC Asset Management.)



\* These performances were achieved under circumstances that no longer

KEY FIGURES	
ISIN Code	BE0171890065
Last Net Asset Value	168.28 EUR
Net Assets (in MM)	60,90 EUR
Subscription Fee	3.000%
Redemption Fee	0.000%
Exit Fee < 1 month after entry	max. 5.000%
Anti-dilution levy*	in exceptional situations
Ongoing Charges (including)	1.956%
- Management fee	max. 1.600%
Fund Category	equity fund
Launch Date	1 October 1999
Term	no maturity date
Minimum investment	-
Liquidity	daily
SFDR classification*	Art. 8

<b>ANNUALISED RI</b>	ETURN		<b>CUMULATIVE R</b>	ETURN
	sub-fund	benchmark	sub-fund	benchmark
Year			since 01	-01-2024
1	8.81%	19.23%	8.14%	15.45%
3	2.20%	4.92%		
5	7.96%	11.03%		
10	8.30%	11.86%		

Performance and return figures are historical investment returns and are denominated in the currency of the fund. The figures for the fund factor in all charges and fees, except entry and exit charges and taxes. The figures for the benchmark – i.e. the reference point for this fund – do not include any fees or charges. Past performance and return figures are not a reliable indicator for the future. (Source: KBC Asset Management.)

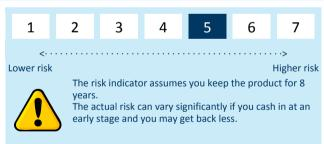
#### **TAX TREATMENT IN BELGIUM**

Applies to individual investors who are subject to Belgian personal income tax.

Withholding tax rate Withholding tax on redemption nο

Stock exchange tax on redemption 1.32% (max. 4 000 EUR)

### **RISK INDICATOR**



The summary risk indicator is a guide to the level of risk of this product compared to other products. It shows how likely it is that the product will lose money because of movements in the markets or because we are not able to

5 indicates that this equity fund is highly sensitive to the markets. Equity funds generally have an indicator of 4. Shares do not provide a guaranteed return and their value can fluctuate sharply.

This product does not include any protection from future market performance so you could lose some or all of your investment.

Moreover, an investment in this fund involves:

a high level of exchange rate risk: since there are investments in securities that are denominated in currencies other than the Euro, there is a considerable chance that the value of an investment will be affected by movements in exchange rates. There is no capital protection.





#### **OBJECTIVES AND INVESTMENT POLICY**

KBC Equity Fund We Like Responsible Investing aims to generate a return by investing primarily in shares of companies that cater for products and services that consumers perceive as adding value beyond their basic needs, such as:

- Sport
- Travel and culture
- Restaurants, takeaway meals and fast food
- Cosmetics and beauty products
- Media and gaming
- Luxury goods
- Pets and care
- Personal mobility
- E-commerce
- Wealth management
- Etc.

A current overview can be found at www.kbc.be/thematic-funds.

The fund pursues responsible investing objectives based on a dualistic approach: a negative screening and a positive selection methodology.

The negative screening entails that the fund may not invest in assets of companies that are excluded based on exclusion criteria (including tobacco, gambling activities and weapons). More information on the exclusion policy can be found at www.kbc.be/investment-legal-documents > Exclusion policy for Responsible

The positive selection methodology is a combination of portfolio targets and supporting sustainable development.

Portfolio targets are based on a reduction in greenhouse gas intensity and an improvement in ESG characteristics versus its benchmark.

Sustainable development is supported by investing in companies contributing to the achievement of the UN Sustainable Development Goals.

More information on the positive selection methodology and the concrete goals of the fund can be found at www.kbc.be/investment-legal-documents > Investment policy for Responsible Investing funds and in the annex to the prospectus for this fund.

KBC Equity Fund We Like Responsible Investing is actively managed with reference to the following benchmark: MSCI All Countries World - Net Return Index ( www.MSCl.com). However, is not the aim of the fund to replicate the benchmark. The composition of the benchmark is taken into account when compiling the portfolio.In line with its investment policy, the fund may not invest in all the instruments included in the benchmark.

When compiling the portfolio, the manager may also decide to invest in instruments that are not included in the benchmark, or indeed not to invest in instruments that are included. Due to the above responsible investing methodology, the portfolio's composition may differ from the benchmark's.

The benchmark is also used to determine the fund's risk limitation mechanism. This limits the extent to which the fund's return may deviate from the benchmark. The longterm expected tracking error for this fund is higher than 4.00%. The tracking error measures the volatility of the fund's return relative to that of the benchmark. The higher the tracking error, the more the fund's return fluctuates relative to the benchmark. Market conditions may cause the actual tracking error to differ from the expected tracking error.

KBC Equity Fund We Like Responsible Investing may make limited use of derivatives\*. This means that derivatives can be used either to help achieve the investment objectives (for instance, to increase or decrease the exposure to one or more market segments in line with the investment strategy), or to neutralise the portfolio's sensitivity to market factors (by hedging an exchange rate risk, for example).

The fund is denominated in Euro.

The fund reinvests any income received in the manner set out in the prospectus (for more details, see section 'Types of units and fees and charges' of the information for this sub-fund in the prospectus).

The above objectives and investment policy have been taken in their entirety from the Key Information Document (KID). Neither the capital nor the return is guaranteed or protected.

The volatility of the net asset value may be high due to the composition of the portfolio.

## PRODUCT RATING



Along with the volatility of the market, this product rating, developed by KBC, also takes other factors into account such as scheduled repayment of capital, credit worthiness, asset allocation, exposure to foreign currencies and liquidity. You can find more information under 'Product Rating'. Under normal market circumstances, a lower risk (lower product rating) will lead to a potential lower return. Under normal market circumstances, a higher risk (higher product rating) will lead to a potential higher return. More information and background on the various factors used to determine the product ratings can be found at www.kbc.be/productrating.

## **CUSTOMER'S RISK PREFERENCE**

This product is aimed in the first place at investors with a 'Highly dynamic' investment risk preference. KBC Bank recommends that you should only invest in this product if you understand its essential features and, in particular, what risks are associated with it. If KBC recommends the product in the context of providing investment advice, KBC is required to examine whether the product is suitable for you in the light of your knowledge and experience of the product, your investment goals and your financial capacity. If KBC does not give investment advice and you take the initiative yourself, then KBC is not required to check whether this product is suitable for you. If in that case it concerns a complex product, KBC will still be required to determine whether you have sufficient knowledge and experience of the product. If you do not, KBC must warn you that the product is not appropriate for you. For more information on customer risk preferences, go to www.KBC.be/investmentprofile.





#### **RESPONSIBLE INVESTING**

#### Company ESG risk score

The ESG\* risk score for companies\* measures the difference between a company's exposure to sector-relevant environmental, social and governance (ESG) risks and the extent to which the company covers these risks. A lower score indicates less sustainability risk for the company in question.



Source: Morningstar Sustainalytics © Morningstar Sustainalytics (2024) – Data coverage rate\*: 99.95% fund

#### Principal adverse impacts on sustainability factors

The fund takes into account in its investment decisions all Principal Adverse Impacts on sustainability factors (PAI) such as the environment, social framework, respect for human rights, anti-corruption, ....

All indicators listed in Table 1 as well as the relevant indicators from Tables 2 and 3 of Delegated Regulation 2022/1288 (Annex 1) are taken into account. The most important are:

### Greenhouse gases: PAI 3

This fund has a greenhouse gas intensity reduction target for companies.

#### • Greenhouse gases: PAI 4

This fund does not invest in companies that are active in the fossil fuel sector.

#### Biodiversity: PAI 7

This fund does not invest in companies that have major or serious controversies related to land use and biodiversity or in companies with activities that have an adverse impact on biodiversity and do not take sufficient measures to reduce their impact.

#### Social affairs and employees: PAI 10

This fund does not invest in companies that seriously violate UNGC principles and OECD guidelines.

#### · Social affairs or employees: PAI 14

This fund does not invest in companies that are active in controversial weapons.

#### Company greenhouse gas intensity

The greenhouse gas intensity of a company\* indicates how many tonnes of  $CO_2$  equivalents that company emits (Scope 1+2) per million USD of turnover (tCO<sub>2</sub>e/\$M turnover).



Source: S&P Trucost Limited © Trucost (2024) - Data coverage rate: 99,95% fund – Target: see table 2 'Reduction greenhouse gas intensity' at www.kbc.be/investment-legal-documents > Investment policy for Responsible Investing funds

#### **Compliance with the UN Global Compact principles**

Companies which seriously violate the United Nations Global Compact\* (UNGC) sustainability principles are excluded by KBC Asset Management from its universe of responsible funds.

## Fund

## 100%

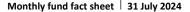
In line with UNGC

Source: MSCI, Morningstar Sustainalytics © Morningstar Sustainalytics (2024) – Data coverage rate: 96,98% fund

More information on how the objectives are determined can be found at www.kbc.be/investment-legal-documents > Investment policy for Responsible Investing funds and in the annex to the prospectus for this fund. External circumstances, such as market movements and updates of external data, may lead to the above target not being met. In such cases, the fund manager will take action to align the fund with its objectives as soon as possible, at all times taking into account the sole interests of the investor.

### When deciding to invest in this fund, account must be taken of all of the fund's features and objectives.

This report contains information (the 'information') sourced from MSCI Inc, its affiliates or information providers (the 'MSCI Parties') and may have been used to calculate scores, ratings or other indicators. The Information is for internal use only, and may not be reproduced/redisseminated in any form, or used as a basis for or a component of any financial instruments or products or indices. The MSCI Parties do not warrant or guarantee the originality, accuracy and/or completeness of any data or Information herein and expressly disclaim all express or implied warranties, including of merchantability and fitness for a particular purpose. The Information is not intended to constitute investment advice or a recommendation to make (or refrain from making) any investment decision and may not be relied on as such, nor should it be taken as an indication or guarantee of any future performance, analysis, forecast or prediction. None of the MSCI Parties shall have any liability for any errors or omissions in connection with any data or Information herein, or any liability for any direct, indirect, special, punitive, consequential or any other damages (including lost profits) even if notified of the possibility of such damages.







TOP 10 POSITIONS			(Source: KBC A	sset Management)
Name	ISIN	Currency	Country	%
AMAZON.COM INC	US0231351067	USD	United States of America	5.57%
APPLE INC	US0378331005	USD	United States of America	4.10%
ALPHABET INC-CL C	US02079K1079	USD	United States of America	4.05%
MICROSOFT CORP	US5949181045	USD	United States of America	3.97%
TESLA INC	US88160R1014	USD	United States of America	3.75%
META PLATFORMS INC-CLASS A	US30303M1027	USD	United States of America	3.74%
NETFLIX INC	US64110L1061	USD	United States of America	3.66%
WALT DISNEY CO/THE	US2546871060	USD	United States of America	2.42%
LVMH MOET HENNESSY LOUIS VUI	FR0000121014	EUR	France	2.17%
BOOKING HOLDINGS INC	US09857L1089	USD	United States of America	2.12%
Percentage of top 10-positions in total portfolio				35.54%
Number of positions held				111

ALLOCATION OF THE PORTFOLIO (1) (4)				(Source: KBC Asset Management)
Asset type <sup>(2) (3)</sup>		<b>Currency allocation</b>		
Equity	100.06%	USD	58.31%	
Cash	-0.06%	EUR	18.48%	
		GBP	10.52%	
		HKD	3.16%	
		CAD	3.02%	
		JPY	2.76%	
		SEK	2.05%	
		DKK	0.65%	
		SGD	0.55%	
		TWD	0.47%	
		Other	0.04%	

ALLOCATION OF THE SHARES <sup>(1) (4)</sup>				(Source: KBC Asset	Management)
Thematic allocation		Sector allocation		Geographic allocation	
Media and gaming	24.92%	Consumer discretionary	45.65%	United States of America	57.34%
Asset management	22.66%	Financials	22.90%	United Kingdom	10.47%
Luxury	11.27%	Communication services	18.26%	France	7.70%
E-commerce	10.87%	Information technology	9.09%	Italy	5.70%
Personal transport	10.62%	Consumer staples	1.95%	China	3.68%
Convenience	8.33%	Industrials	1.16%	Canada	3.00%
Travel and culture	8.09%	Materials	1.00%	Japan	2.76%
Sports and leisure	3.23%			Sweden	2.05%
				Netherlands	1.95%
				Germany	1.81%
				Other	3.56%

 $<sup>^{(1)}</sup>$  Takes into account the distribution of any underlying UCIs

Any derivative financial instruments based on shares or bonds will be included under the type of asset they relate to.

[3] Any derivative financial instruments based, for instance, on foreign currencies or volatility indices, will be included under the 'Other' asset type.

(4) Using derivative financial instruments may result in a negative allocation percentage.



This sub-fund was awarded the 'Towards Sustainability' label, which is valid for one year and revised on an annual basis. It is a quality standard under the supervision of the Central Labelling Agency (CLA). This standard defines several minimum requirements that responsible financial products must meet at portfolio level and in the investment process. See www.towardssustainability.be/en/quality-standard for more details.

Sub-funds that are awarded this label may not meet your own sustainability objectives and the label itself may not necessarily meet the requirements of future national or European regulations. Learn more at www.fsma.be/en/sustainable-finance.

## KBC Asset Management NV - Havenlaan 2 - B-1080 Brussel

This is a marketing communication. This document does not contain any investment advice or investment research, just a summary of the product's features for marketing purposes. The information contained in this fact sheet is valid on the date of this document, but could change in the future. Detailed information on this product, the conditions and the attached risks can be found in the prospectus, the Key Information Document and in the periodic reports.

Please read the Key Information Document and the prospectus before investing in this fund. You can obtain these documents free of charge in Dutch and English via your KBC or CBC branch or at www.kbc.be/investment-legal-documents or www.cbc.be/documentation-investissements. There you will also find a summary of your rights as an investor. This summary is available in Dutch, English, French and German.

This information is governed by the laws of Belgium and is subject to the exclusive jurisdiction of its courts.

Do you have a question? Contact for KBC clients: + 32 78 353 137. Contact for KBC Brussels clients: + 32 2 303 31 60.

You can address complaints to complaints@kbc.be, by telephone on 016/43 25 94 or ombudsman@ombudsfin.be.

All net asset values can be found at www.beama.be.

You can read all other practical information at: www.kbc.be/fundfinder.

<sup>\*</sup>An overview of financial and economic terms can be found under "Glossary".



Subordinated bonds	Subordinated bonds are bonds that, in the case of bankruptcy or liquidation of the company concerned, will only be repaid after other creditors (but before shareholders). The chance is high that, in the case of bankruptcy, the holders of this type of paper will not be repaid or will be repaid less than the holders of non-subordinated bonds. The risk of this type of paper is therefore higher and requires a higher premium.
Derivative	Financial instrument whose value is derived from the value of another asset (the underlying). The value of the derivative is determined not only by the value of the underlying, but also by a number of other factors, including movements in interest rates, the term and the volatility of the underlying. There are many different kinds of derivatives (forwards, futures, swaps, options, etc.) relating to different kinds of assets (commodities, currencies or shares, for instance). Derivatives are useful because of their leverage effect. Besides speculative purposes, they can also be used to protect (hedge) a portfolio against certain market risks, such as exchange and interest rate risks.
Anti-dilution levy	When net subscriptions and redemptions involve exceptionally large amounts, KBC Asset Management may decide to apply an additional charge to the investors concerned [those entering or exiting the fund on that day] to mitigate the negative impact on the net asset value. The size of this levy is based on the transaction charges incurred by the manager. Applied in very exceptional situations, this levy is in the interests of those investors remaining in the fund.
Asset Test (%)	Test to determine whether more than 10% of the assets of a fund (or sub-fund) are invested directly or indirectly in debt instruments as defined in Article 19b of the 1992 Income Tax Code. If this is the case, definitive withholding tax will be payable on the income arising from these debt instruments on the purchase or transfer for a consideration of units in the fund, or in the event of full or partial distribution of the equity of the fund or the relevant sub-fund.
Open-ended investment companies (beveks)	Beveks are open-ended investment companies ('bevek' – Beleggingsvennootschap met Veranderlijk Kapitaal in Dutch and sicav – Société d'Investissement à Capital Variable in French). A typical feature of these funds is that they can increase their capital at any time, without any formalities, by issuing new shares; conversely, they can decrease their capital by buying back existing shares. As a result, investors can enter or exit funds at any time, at the prevailing net asset value.
Floor price (protection)	Investments that use the floor-price monitoring technique aim to prevent the value of an investment from falling below a predetermined floor price during a set period (for instance, one year). An example of a floor price is 90% or 95% of the net asset value at the beginning of the period.  The 'distance to the floor price' – the distance between the net asset value (NAV) and the floor price – is calculated as follows: (NAV – floor price)/floor price
Bonds Fixed rate:	Bonds that have a fixed coupon.
Bonds Floating Rate:	Bonds that have a variable coupon.
Consumer discretionary	Goods and services, the consumption of which is influenced by the economic cycle. Consumption is higher during periods of strong economic growth. Examples include cars and tourism.
Commercial Paper	Negotiable IOU (loan) issued by a company or other type of non-credit institution.
Sub-fund	A bevek (open-ended investment company) may be made up of various sub-funds, which means that it is split into separate portfolios, each with its own investment policy. A prospectus providing details of the specific investment policy is issued whenever a sub-fund is launched. The advantage to investors is that they can switch from one sub-fund to another at lower cost, hence benefiting from changing market conditions.
Distribution units	Distribution units pay out part or all of any income they might generate (e.g. dividends, interest income and capital gains) in the form of a dividend.
Depository receipts	Depository receipts (DRs) are securities representing a certain number of shares, usually those issued by companies from emerging markets. The DRs are issued by credit institutions, which hold the underlying shares in safe custody for the DR holders. The credit institution is established in a developed market (e.g. the US). DRs have the advantage that they avoid certain difficulties specific to emerging markets, such as potentially limited access to these markets, high transaction costs and limited liquidity. DRs are denominated in an international currency and not in the local currency of the share.
Fund	'Fund' is a common name for an Undertaking for Collective Investment (UCI). The term can refer to a sub-fund of an open-ended investment company under Belgian law (Bevek), a sub-fund of a Luxembourg Sicav, a collective investment fund or a sub-fund of a collective investment fund.
Futures	A futures contract is an agreement between two parties relating to the delivery of a standardised quantity of an asset specified in the contract (the underlying asset) at an agreed time and price. The underlying asset can consist of commodities, financial assets (bonds, deposits, etc.), indices and foreign currencies.
Physical replication	With physical replication, the composition of the underlying index is mimicked through the purchase of the constituent elements (assets) of that index. The term 'physical' means that the assets become the property of the fund.
Money market instruments	Money market instruments are debt instruments that meet the following criteria: (1) they have a remaining term to maturity of no more than 397 days or – if they have a longer term to maturity – their return is adjusted regularly (at least every 397 days) to take account of changes in the market rate; (2) they can be bought/sold and delivered/paid for within a short period of time (for instance, seven business days) at limited cost; (3) their value can be accurately calculated at any time.
Collective investment fund	Common name for a UCI (Undertaking for Collective Investment) with a contractual structure. This is basically a diversified portfolio that invests in shares, bonds, cash and/or real estate in accordance with the investment policy laid down in the prospectus. Investors can subscribe or redeem units at the net asset value as and when they wish. An investment fund is a convenient form of investment. It is managed by specialists that monitor the market closely and look after for all the administrative tasks (including collecting interest and dividends).
Inflation-linked (government) bonds	Bond for which the coupon payments and capital are linked to changes in a particular consumer price index. The price of inflation-linked bonds is determined by the real interest rate, which is the nominal rate less projected inflation. If the nominal interest rate and inflation expectations are equally strong, the price of inflation-linked bonds remains more or less stable. Inflation-linked bonds then offer investors better protection against a rate increase than conventional bonds.
UCI	The term 'undertaking for collective investment' (UCI) is the overarching name used for all types of investment fund, regardless of their legal status. Depending on their legal status, a distinction is made between UCIs with a contractual structure (mutual funds) and UCIs with a separate legal personality (investment companies). For UCIs that are made up of different sub-funds, the term 'UCI' is also occasionally used to refer to a sub-fund. The investor participates directly in a diversified portfolio that invests, for instance, in equities, bonds, cash and/or real estate in accordance with the investment policy laid down in the prospectus. UCIs are managed in the exclusive interests of the unit holders by specialists who track the market closely. Another term often used for a UCI is 'fund' or 'investment fund'.

	When assessing a bond, it is vital to consider the quality of the debtor: it is important to know whether the borrower is able to meet his commitments to pay interest and repay the capital. Most bond issuers call upon rating agencies for this. After carrying out an evaluation of the company's financial situation at that moment, the agency awards a rating that reflects the creditworthiness of the issuer or the risk that not all of the amount borrowed will be repaid. Such a rating is not a recommendation to buy, hold or sell a bond. Ratings comprise one or more letters and certain symbols or numbers. An investment grade rating is generally regarded as indicating a less risky investment, whereas a sub-investment grade rating reflects a higher degree of risk.					
Net asset value	The total value of all the assets in an investment fund divided by	the number of	units, net of the c	harges borne by t	he fund.	
Capitalisation units	Capitalisation units do not pay a dividend but reinvest their incor					
· 	reinvestment is paid out in a lump sum in the form of a capital ga	ain.				
Capital protection	An undertaking for collective investment (UCI) may only use the term 'capital protection' if the following criteria are met: (1) During the initial subscription period, the subscription price of units in a UCI will be fully protected at maturity. (2) To provide protection, an investment strategy must be established where investment is made in deposits, debt instruments issued by a company subject to prudential supervision and established in a Member State of the European Economic Area and/or debt instruments issued or guaranteed by a Member State of the European Economic Area, or where a similar structure applies with an identical counterparty risk. (3) Protection is provided to all shareholders. Capital protection is not the same as a capital guarantee.					
Capital guarantee	An undertaking for collective investment (UCI) may only use the term 'capital guarantee' if the following criteria are met: (1) The initial subscription value is fully, irrevocably and unconditionally guaranteed at maturity by a third party that is subject to prudential supervision and established in a Member State of the European Economic Area. (2) The guarantee is granted to all investors in the UCI. (3) The guarantee is issued in the form of a legally binding agreement between the UCI and the institution issuing the guarantee. A capital guarantee is not the same as capital protection.					
Credit Rating	A score that reflects the creditworthiness of a bond issuer. It indicates the probability that an investor will actually receive the proposed payments of interest and capital. Ratings comprise one or more letters and certain symbols or figures. AAA is given to low-risk investments. The degree of risk gradually increases for investments with ratings below AAA grade.					
Ongoing charges	Ongoing charges are expenses charged to the fund over a period of one year. They represent all annual charges and other payments taken from the fund's assets. Ongoing charges are expressed as a single percentage, i.e. the ratio of expenses to the fund's average invested assets. This percentage is just an estimate in the case of funds that have not been operating for a full financial year.					
Master-Feeder	Ongoing charges also include the transaction fees incurred by the fund.  A master-feeder fund structure is a structure where investors put their money into a fund, i.e. the 'feeder', which then invests at least 85% of its assets in another fund, called the 'master'. It is the 'master' fund that effectively carries out all the underlying investments.					
Modified Duration	Modified duration is a measure of sensitivity to interest rates. The figure indicates the extent to which the value of the bond component of a fund would decline (increase) were interest rates to go up (fall) by 1%					
MSCI	Morgan Stanley Capital International (MSCI) is an independent US investment institution that calculates an index for each of the world's major investment regions. KBC funds are not supported, recommended or promoted by MSCI and MSCI assumes no liability regarding these funds or regarding those indexes on which these funds are based. The prospectus contains a more detailed description of the limits on MSCI's relationship with KBC Asset Management and all the associated funds.					
Net assets	The total value of all securities (shares/bonds/cash etc.) present in the portfolio at that moment, plus accrued interest and dividends and minus costs.					
Consumer staples	Goods and services, the consumption of which is not influenced need regardless of economic growth, such as food.	by the economi	c cycle, namely pr	oducts or services	that people	
Emerging markets/ countries	Emerging markets/countries (synonymous with emerging econor markets which have a level of development below that of the Weeconomic growth.					
	1				гирій	
countries	Developed markets or countries have a high degree of industriali a high standard of living. Most developed countries are democra		ivision of labour, a	an advanced infra	·	
countries	Developed markets or countries have a high degree of industriali a high standard of living. Most developed countries are democra Asset allocations in the 'allocation by rating' table are	icies.	Moody's	S&P, Fitch	structure and Rating	
countries	Developed markets or countries have a high degree of industrial a high standard of living. Most developed countries are democra Asset allocations in the 'allocation by rating' table are determined as follows:	Investment	Moody's Aaa	S&P, Fitch	structure and Rating AAA	
countries	Developed markets or countries have a high degree of industriali a high standard of living. Most developed countries are democra Asset allocations in the 'allocation by rating' table are determined as follows:  The allocation by rating for the bond portfolio is determined by the rating assigned to fixed-rate instruments (including	icies.	Moody's Aaa Aa1, Aa2, Aa3	S&P, Fitch AAA AA+, AA, AA-	Structure and Rating AAA AA	
countries	Developed markets or countries have a high degree of industrialia a high standard of living. Most developed countries are democra Asset allocations in the 'allocation by rating' table are determined as follows:  The allocation by rating for the bond portfolio is determined by the rating assigned to fixed-rate instruments (including derivatives) by one of the following rating agencies: Moody's,	Investment	Moody's Aaa Aa1, Aa2, Aa3 A1, A2, A3	S&P, Fitch  AAA  AA+, AA, AA-  A+, A, A-	Rating AAA AA A	
countries	Developed markets or countries have a high degree of industrialia high standard of living. Most developed countries are democra Asset allocations in the 'allocation by rating' table are determined as follows:  The allocation by rating for the bond portfolio is determined by the rating assigned to fixed-rate instruments (including derivatives) by one of the following rating agencies: Moody's, Standard&Poors (S&P) and Fitch.	Investment	Moody's Aaa Aa1, Aa2, Aa3	S&P, Fitch AAA AA+, AA, AA-	Rating AAA AA	
countries	Developed markets or countries have a high degree of industrialia high standard of living. Most developed countries are democra Asset allocations in the 'allocation by rating' table are determined as follows:  The allocation by rating for the bond portfolio is determined by the rating assigned to fixed-rate instruments (including derivatives) by one of the following rating agencies: Moody's, Standard&Poors (S&P) and Fitch.  The second highest rating is taken for each instrument, without any account being taken of further refinements (+, -, 1, 2 or 3) after the letter scale. If only one rating is available, the rating	Investment	Moody's Aaa Aa1, Aa2, Aa3 A1, A2, A3 Baa1, Baa2, Baa3 Ba1, Ba2, Ba3	S&P, Fitch  AAA  AA+, AA, AA-  A+, A, A-  BBB+, BBB,  BBB-  BB+,BB, BB-	Rating AAA AA BBB	
countries	Developed markets or countries have a high degree of industrialia high standard of living. Most developed countries are democrated Asset allocations in the 'allocation by rating' table are determined as follows:  The allocation by rating for the bond portfolio is determined by the rating assigned to fixed-rate instruments (including derivatives) by one of the following rating agencies: Moody's, Standard&Poors (S&P) and Fitch.  The second highest rating is taken for each instrument, without any account being taken of further refinements (+, -, 1, 2 or 3) after the letter scale. If only one rating is available, the rating will be derived from it.  For instance, an instrument rated Aa2 (by Moody's), AA- (by	Investment Grade	Moody's Aaa Aa1, Aa2, Aa3 A1, A2, A3 Baa1, Baa2, Baa3	S&P, Fitch  AAA  AA+, AA, AA-  A+, A, A-  BBB+, BBB,  BBB-	Rating AAA AA ABBB	
countries	Developed markets or countries have a high degree of industrialia high standard of living. Most developed countries are democrated Asset allocations in the 'allocation by rating' table are determined as follows:  The allocation by rating for the bond portfolio is determined by the rating assigned to fixed-rate instruments (including derivatives) by one of the following rating agencies: Moody's, Standard&Poors (S&P) and Fitch.  The second highest rating is taken for each instrument, without any account being taken of further refinements (+, -, 1, 2 or 3) after the letter scale. If only one rating is available, the rating will be derived from it.	Investment Grade	Moody's Aaa Aa1, Aa2, Aa3 A1, A2, A3 Baa1, Baa2, Baa3 Ba1, Ba2, Ba3 B1, B2, B3 Caa1, Caa2,	S&P, Fitch  AAA  AA+, AA, AA-  A+, A, A-  BBB+, BBB,  BB+, BB, BB-  B+, B, B-  CCC+, CCC,	Rating AAA AA BBB BB	
countries	Developed markets or countries have a high degree of industrialia high standard of living. Most developed countries are democrated Asset allocations in the 'allocation by rating' table are determined as follows:  The allocation by rating for the bond portfolio is determined by the rating assigned to fixed-rate instruments (including derivatives) by one of the following rating agencies: Moody's, Standard&Poors (S&P) and Fitch.  The second highest rating is taken for each instrument, without any account being taken of further refinements (+, -, 1, 2 or 3) after the letter scale. If only one rating is available, the rating will be derived from it.  For instance, an instrument rated Aa2 (by Moody's), AA- (by S&P) and A+ (by Fitch) will be assigned an AA rating (see	Investment Grade	Moody's  Aaa  Aa1, Aa2, Aa3  A1, A2, A3  Baa1, Baa2, Baa3  Ba1, Ba2, Ba3  B1, B2, B3  Caa1, Caa2, Caa3	S&P, Fitch  AAA  AA+, AA, AA-  A+, A, A-  BBB+, BBB,  BB+, BB, BB-  B+, B, B-  CCC+, CCC,  CCC-	Rating AAA AA BBB BB CCC	
countries	Developed markets or countries have a high degree of industrialia high standard of living. Most developed countries are democrated Asset allocations in the 'allocation by rating' table are determined as follows:  The allocation by rating for the bond portfolio is determined by the rating assigned to fixed-rate instruments (including derivatives) by one of the following rating agencies: Moody's, Standard&Poors (S&P) and Fitch.  The second highest rating is taken for each instrument, without any account being taken of further refinements (+, -, 1, 2 or 3) after the letter scale. If only one rating is available, the rating will be derived from it.  For instance, an instrument rated Aa2 (by Moody's), AA- (by S&P) and A+ (by Fitch) will be assigned an AA rating (see	Investment Grade	Moody's Aaa Aa1, Aa2, Aa3 A1, A2, A3 Baa1, Baa2, Baa3 Ba1, Ba2, Ba3 B1, B2, B3 Caa1, Caa2, Caa3 Ca	S&P, Fitch  AAA  AA+, AA, AA-  A+, A, A-  BBB+, BBB, BBB-  BB+, BB, BB-  B+, B, B-  CCC+, CCC, CCC- CC	Rating AAA A BBB BB CCC CC	
Allocation by rating	Developed markets or countries have a high degree of industrialia high standard of living. Most developed countries are democrated Asset allocations in the 'allocation by rating' table are determined as follows:  The allocation by rating for the bond portfolio is determined by the rating assigned to fixed-rate instruments (including derivatives) by one of the following rating agencies: Moody's, Standard&Poors (S&P) and Fitch.  The second highest rating is taken for each instrument, without any account being taken of further refinements (+, -, 1, 2 or 3) after the letter scale. If only one rating is available, the rating will be derived from it.  For instance, an instrument rated Aa2 (by Moody's), AA- (by S&P) and A+ (by Fitch) will be assigned an AA rating (see	Investment Grade  Sub Investment Grade	Moody's  Aaa  Aa1, Aa2, Aa3  A1, A2, A3  Baa1, Baa2, Baa3  Ba1, Ba2, Ba3  B1, B2, B3  Caa1, Caa2, Caa3  Ca  C	S&P, Fitch  AAA  AA+, AA, AA-  A+, A, A-  BBB+, BBB,  BB+, BB, BB-  B+, B, B-  CCC+, CCC,  CCC-  CC	Rating AAA AA BBB BB CCC CC	
Interest rate sensitivity /	Developed markets or countries have a high degree of industrialia high standard of living. Most developed countries are democra Asset allocations in the 'allocation by rating' table are determined as follows:  The allocation by rating for the bond portfolio is determined by the rating assigned to fixed-rate instruments (including derivatives) by one of the following rating agencies: Moody's, Standard&Poors (S&P) and Fitch.  The second highest rating is taken for each instrument, without any account being taken of further refinements (+, -, 1, 2 or 3) after the letter scale. If only one rating is available, the rating will be derived from it.  For instance, an instrument rated Aa2 (by Moody's), AA- (by S&P) and A+ (by Fitch) will be assigned an AA rating (see overview).	Investment Grade  Sub Investment Grade	Moody's  Aaa  Aa1, Aa2, Aa3  A1, A2, A3  Baa1, Baa2, Baa3  Ba1, Ba2, Ba3  B1, B2, B3  Caa1, Caa2, Caa3  Ca  C	S&P, Fitch  AAA  AA+, AA, AA-  A+, A, A-  BBB+, BBB,  BB+, BB, BB-  B+, B, B-  CCC+, CCC,  CCC-  CC	Rating AAA AA BBB BB CCC CC	
Developed markets/ countries Allocation by rating  Interest rate sensitivity / Interest rate risk  Term Deposit (regular)  Treasury Bill	Developed markets or countries have a high degree of industrialia a high standard of living. Most developed countries are democra. Asset allocations in the 'allocation by rating' table are determined as follows:  The allocation by rating for the bond portfolio is determined by the rating assigned to fixed-rate instruments (including derivatives) by one of the following rating agencies: Moody's, Standard&Poors (S&P) and Fitch.  The second highest rating is taken for each instrument, without any account being taken of further refinements (+, -, 1, 2 or 3) after the letter scale. If only one rating is available, the rating will be derived from it.  For instance, an instrument rated Aa2 (by Moody's), AA- (by S&P) and A+ (by Fitch) will be assigned an AA rating (see overview).	Investment Grade  Sub Investment Grade	Moody's  Aaa  Aa1, Aa2, Aa3  A1, A2, A3  Baa1, Baa2, Baa3  Ba1, Ba2, Ba3  B1, B2, B3  Caa1, Caa2, Caa3  Ca  C	S&P, Fitch  AAA  AA+, AA, AA-  A+, A, A-  BBB+, BBB,  BB+, BB, BB-  B+, B, B-  CCC+, CCC,  CCC-  CC	Rating AAA AA BBB BB CCC CC	
Interest rate sensitivity / Interest rate risk Term Deposit (regular)	Developed markets or countries have a high degree of industrialia a high standard of living. Most developed countries are democra. Asset allocations in the 'allocation by rating' table are determined as follows:  The allocation by rating for the bond portfolio is determined by the rating assigned to fixed-rate instruments (including derivatives) by one of the following rating agencies: Moody's, Standard&Poors (S&P) and Fitch.  The second highest rating is taken for each instrument, without any account being taken of further refinements (+, -, 1, 2 or 3) after the letter scale. If only one rating is available, the rating will be derived from it.  For instance, an instrument rated Aa2 (by Moody's), AA- (by S&P) and A+ (by Fitch) will be assigned an AA rating (see overview).  The risk of the value of an investment falling when the interest ratine deposit account	Investment Grade  Sub Investment Grade  ate on new investment Grade	Moody's Aaa Aa1, Aa2, Aa3 A1, A2, A3 Baa1, Baa2, Baa3 Ba1, Ba2, Ba3 B1, B2, B3 Caa1, Caa2, Caa3 Ca C	S&P, Fitch  AAA  AA+, AA, AA-  A+, A, A-  BBB+, BBB,  BB+, BB, BB-  B+, B, B-  CCC+, CCC,  CCC  C  cquivalent term is  r the Environmen positive selection	Rating AAA AA ABBB BB CCC CC CC CC thigher.	
Interest rate sensitivity / Interest rate risk Term Deposit (regular) Treasury Bill	Developed markets or countries have a high degree of industrialia a high standard of living. Most developed countries are democra. Asset allocations in the 'allocation by rating' table are determined as follows:  The allocation by rating for the bond portfolio is determined by the rating assigned to fixed-rate instruments (including derivatives) by one of the following rating agencies: Moody's, Standard&Poors (S&P) and Fitch.  The second highest rating is taken for each instrument, without any account being taken of further refinements (+, -, 1, 2 or 3) after the letter scale. If only one rating is available, the rating will be derived from it.  For instance, an instrument rated Aa2 (by Moody's), AA- (by S&P) and A+ (by Fitch) will be assigned an AA rating (see overview).  The risk of the value of an investment falling when the interest rating deposit account  Treasury bills  Responsible investing is a way for investors to combine their fina and corporate Governance. The applicable terms and conditions good practices), exclusion (of controversial sectors) or both, with	Investment Grade  Sub Investment Grade  Sub Investment Grade  ate on new inve	Moody's Aaa Aa1, Aa2, Aa3 A1, A2, A3 Baa1, Baa2, Baa3 Ba1, Ba2, B3 Caa1, Caa2, Caa3 Ca C  cstments with an existence of their concerns for all forms based on as being undertaked or time, or to whice	S&P, Fitch  AAA  AA+, AA, AA-  A+, A, A-  BBB+, BBB,  BB+, BB, BB-  CCC+, CCC,  CC  C  C  cquivalent term is  r the Environmen positive selection en with the compa	Rating AAA AA ABBB BB CCC CC CC CC Cl higher.	

## RESPONSIBLE INVESTING GLOSSARY

Principal adverse impacts on sustainability factors	Economic activities can have positive but also adverse effects on sustainability factors. Principal Adverse Impacts (PAI) indicate the main adverse effects of investment decisions on sustainability factors, such as the environment, the social framework,
(PAI) Company greenhouse gas	respect for human rights, anti-corruption and the like. Learn more at www.kbc.be/SRD.  The greenhouse gas intensity of a company indicates how many tonnes of CO2-equivalents that company emits per million USD
intensity	of turnover (tCO <sub>2</sub> e/\$M turnover).  The number of tonnes of greenhouse gases emitted by a company is the sum of:  • the direct greenhouse gas emissions resulting from the company's own activities (Scope 1)  • the indirect greenhouse gas emissions resulting from the generation of purchased electricity (Scope 2)  The indirect greenhouse gas emissions resulting from activities of, for example, suppliers and customers (scope 3) are not included in that sum, as this scope 3 data largely depends on assumptions and is not disclosed by companies.  At fund level, this figure represents the weighted average of all greenhouse gas intensities of the underlying companies in which the fund invests and for which data is available.  The specific 'target' objectives for a fund, as well as the benchmark and/or a reference portfolio based on a certain target allocation against which these objectives are compared, can be found at www.kbc.be/investment-legal-documents > Investment policy for responsible investing funds.
Country greenhouse gas intensity	The greenhouse gas intensity of a country indicates how many tonnes of $CO_2$ -equivalents that country emits per million USD of Gross Domestic Product ( $tCO_2e/$M$ GDP).  The number of tonnes of greenhouse gases emitted by a country is the sum of:
	<ul> <li>the greenhouse gas emissions resulting from the domestic production of goods and services for domestic consumption and for export, and</li> <li>the greenhouse gas emissions resulting from the import of goods and services, back to the country of origin</li> <li>At fund level, this figure represents the weighted average of all greenhouse gas intensities of the underlying countries represented in the fund and for which data is available.</li> <li>The specific 'target' objectives for a fund, as well as the benchmark and/or a reference portfolio based on a certain target</li> </ul>
Data coverage rate	allocation against which these objectives are compared, can be found at www.kbc.be/investment-legal-documents > Investment policy for responsible investing funds.
Data coverage rate	The data coverage rate reflects the proportion of investment instruments for which relevant data is available, expressed as a percentage. In calculating this, technical elements such as cash or derivatives are not taken into account.
ESG	'ESG' stands for Environment, Social and Governance and refers to the three themes that are central to a sustainability screening.
Bonds to finance green and/or social projects	Bonds to finance green and/or social projects ('ESG bonds'). We distinguish three types:  1. Green bonds: for financing projects which have a positive impact on the environment.  2. Social bonds: for financing projects which have a positive impact on society.  3. ESG bonds: for funding projects which have a positive impact on both the environment and society.  Both companies and governments are authorised to issue these types of bonds. To qualify as an ESG bond with KBC Asset Management, the bonds must comply with the International Capital Market Association (ICMA) principles for using the proceeds.
Company ESG risk score	The ESG risk score for companies measures the difference between a company's exposure to sector-relevant environmental, social and governance (ESG) risks and the extent to which the company covers these risks. The lower a company's ESG risk score on a scale of 0 to 100, the less its sustainability risk.  The company ESG risk score is determined from three perspectives:  1. Environment: includes waste policy, water intensity and greenhouse gas emissions  2. Social: includes employment conditions, workforce diversity and union rights  3. Governance: includes independence of the board of directors and transparency on pay and taxes  At fund level, this figure represents the weighted average of all ESG risk scores for the underlying companies in which the fund invests and for which data is available.  The specific 'target' objectives for a fund, as well as the benchmark and/or a reference portfolio based on a certain target allocation against which these objectives are compared, can be found at www.kbc.be/investment-legal-documents > Investment policy for responsible investing funds.
Country ESG score	The ESG country score assesses how well the government policies of countries perform in terms of the environment, social issues and corporate governance (ESG). The higher a country's ESG score on a scale of 0 to 100, the greater the number of countries that are committed to sustainable development.  The score is determined from five perspectives:  1. General economic performance and stability  2. Socio-economic developments and public health  3. Equality, freedom and rights of all citizens  4. Environment  5. Security, peace and international relations  At fund level, this figure represents the weighted average of all ESG scores of the underlying companies in which the fund invests and for which data is available.  The specific 'target' objectives for a fund, as well as the benchmark and/or a reference portfolio based on a certain target allocation against which these objectives are compared, can be found at www.kbc.be/investment-legal-documents > Investment policy for responsible investing funds.
Responsible Investing Advisory Board	This Board is made up of independent members whose sole responsibility is to supervise the approach and activities of the specialist researchers of KBC Asset Management NV. Any changes KBC Asset Management makes to its responsible investment methodology must pass their test. In this way, KBC Asset Management keeps abreast of social trends.
Compliance with the UN Global Compact principles	The United Nations' Global Compact (UNGC) has drawn up 10 sustainability principles in the area of human rights, employment rights, environment and combating corruption, which all businesses have to respect.  For its responsible investing funds, KBC Asset Management excludes all companies that seriously violate these principles, based on Morningstar Sustainalytics' Global Standard Screening and Controversy Research and MSCI's Controversy Research.
SFDR classification	The Sustainable Finance Disclosure Regulation (SFDR) is a European Regulation governing sustainability disclosures in the financial sector. It divides funds into three categories:  • Article 6 funds: funds that neither have sustainable investment as their objective, nor do they promote environmental and/or social characteristics  • Article 8 funds: funds that promote environmental and/or social characteristics  • Article 9 funds: funds that have sustainable investment as their objective

# Exclusion criteria for companies and countries

Companies or governments whose activities, or the way in which they carry them out, are seriously at odds with the principles of responsible business are excluded. We distinguish two types of exclusion criteria:

- Exclusion criteria applying to all actively managed conventional KBC Asset Management funds, including serious violations of the United Nations Global Compact principles, human rights abuses, controversial regimes, tobacco producers and coal mining.
- Exclusion criteria specific to responsible investment funds, including companies linked to or active in conventional weapons, fossil fuels, gambling, adult entertainment, fur, ...

You can find all the exclusion criteria at www.kbc.be/investment-legal-documents > General exclusion policy for conventional and Responsible Investing funds or at www.kbc.be/investment-legal-documents > Exclusion policy for Responsible Investing funds.

## Percentage of sustainable investments

According to SFDR, 'sustainable investments' are investments in economic activities that contribute to

- achieving a measurable environmental or social objective,
   provided these investments do not seriously undermine these goals,
- and the companies invested in follow good governance practices.

To meet the above requirements and be regarded as a 'Sustainable investment according to SFDR' by KBC Asset Management, exclusion criteria for companies and countries are applied and the company or country also has to meet a positive criterion. A complete overview of the criteria applied by KBC Asset Management regarding what constitutes a sustainable investment under SFDR can be found at www.kbc.be/investment-legal-documents > Investment policy for Responsible Investing funds. At fund level, this figure represents the weighted average of the sustainable investments in the fund for which data is available. The fund defines a minimum percentage of sustainable investments that must be held. The actual percentage may be higher than this figure.

You can find more product-specific information at www.kbc.be/SRD.